Stereocontrolled Syntheses of Substituted Tetrahydrofurans via S_N' O-Cyclization

Pan Li,[†] Tao Wang,[†] Thomas Emge,[‡] and Kang Zhao^{*,†}

Department of Chemistry, New York University New York, New York 10003 Department of Chemistry, Wright-Rieman Laboratories Rutgers, The State University of New Jersey Piscataway, New Jersey 08854

Received April 27, 1998

Tetrahydrofuran rings are a common structural motif present in a variety of natural products, pharmaceuticals, and diverse synthetic intermediates.¹⁻³ An effective approach to the synthesis of these heterocyclic compounds involves the formation of carbon–oxygen or carbon–carbon bonds via intramolecular $S_N 1$, $S_N 2$, or S_N' reactions.^{4–6} The intramolecular S_N' reaction of alkoxide 1, which is a nucleophilic displacement with a simultaneous allylic rearrangement (Scheme 1), offers a potential route to the stereoselective construction of vinyl tetrahydrofurans. The ring cyclization of 1 might proceed selectively from one face of the double bond because the transition state requires appropriate alignment of several atoms to liberate a single isomer of 2. The rigid cyclic transition state of the $S_{\rm N}{^\prime}$ processes can impose necessary geometric restraints for the stereoselective construction of a variety of bicyclic systems.^{6,7} Herein we report an efficient method for the preparation of mono-heterocyclic compounds such as substituted tetrahydrofurans with high stereoselectivity via intramolecular S_N' O-cyclization of alkoxides.

(2) (a) Polyether Antibiotics; Westly, J. W., Ed.; Marcel Dekker: New York, 1982; Vols. 1–2. (b) Donnelly, D. M. X.; Meegan, M. J. In Comprehensive Heterocyclic Chemistry; Katritzky, A. R., Rees, C. W., Eds.; Pergamon Press: New York, 1984; Vol. 3, p 705. (c) Danheiser, R. L.; Stoner, E. J.; Koyama, H.; Yamashita, D. S.; Klade, C. A. J. Am. Chem. Soc. 1989, U.L. 4007 (c) Deven Deven A. M. M. M. E. D. S. Content, C. S. 111, 4407. (d) Evans, D. A.; Ratz, A. M.; Huff, B. E.; Sheppard, G. S. J. Am. Chem. Soc. 1995, 117, 3448. (e) Dutton, C. J.; Banks, B. J.; Cooper, C. B. Nat. Prod. Rep. 1995, 12, 165. (f) Figadere, B. Acc. Chem. Res. 1995, 28, 359

(3) (a) Nicolaou, K. C. *Tetrahedron* **1977**, 683. (b) Back, T. G. *Tetrahedron* **1977**, 3041. (c) Marshall, J. A.; Yu, R. H.; Perkins, J. F. *J. Org. Chem.* **1995**, (e) Marshall, J. A.; Pinney, K. G. *J. Org. Chem.* **1993**, *58*, 7180. (f) Lipshutz, B. H. Chem. Rev. 1986, 86, 795.

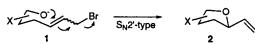
(4) For selected examples of S_N1- and S_N2-related THF syntheses, see: (a) Rychnovsky, S. D.; Bartlett, P. A. J. Am. Chem. Soc. 1981, 103, 3963. (b) Semmelhack, M. F.; Zhang, N. J. Org. Chem. 1989, 54, 4483. (c) McCormick, M.; Monahan, R., III; Soria, J.; Goldsmith, D.; Liotta, D. J. Org. Chem. 1989, 54, 4485. (d) Trost, B. M.; King, S. A. J. Am. Chem. Soc. 1990, 112, 408. (e) Panek, J. S.; Beresis, R. J. Org. Chem. 1993, 58, 809. (f) Taber, D. F. Bhamidipati, R. S.; Thomas, M. L. J. Org. Chem. **1994**, *59*, 3442. (g) Marshall, J. A.; Bennett, C. E. J. Org. Chem. **1994**, *59*, 6110. (h) Beauchamp, T. J.; J. A.; Bennett, C. E. J. Org. Chem. **1994**, 59, 6110. (h) Beauchamp, T. J.; Powers, J. P.; Rychnovsky, S. D. J. Am. Chem. Soc. **1995**, 117, 12873. (i) McDonald, F. E.; Towne, T. B. J. Org. Chem. **1995**, 60, 5750. (j) Petasis, N. A.; Lu, S.-P. J. Am. Chem. Soc. **1995**, 117, 6394. (k) Walkup, R. D.; Guan, L.; Kim, Y. S.; Kim, S. W. Tetrahedron Lett. **1995**, 36, 3805. (l) Miura, K.; Hondo, T.; Okajima, S.; Hosomi, A. Tetrahedron Lett. **1996**, 37, 487. (5) For selected examples of S_N2 reactions, see: (a) Stork, G.; Kreft, A. F. J. Am. Chem. Soc. **1977**, 99, 3851. (b) Magid, R. M.; Fruchey, O. S. J. Am. Chem. **1988**, 53, 1336. (d) Marshall L A. DuBay W. J. Org. Chem.

Org. Chem. 1988, 53, 1336. (d) Marshall, J. A.; DuBay, W. J. J. Org. Chem. 1994, 59, 1703. (e) Park, Y. S.; Kim, C. K.; Lee, B.-S.; Lee, I. J. Phys. Chem. 1995, 99, 13103.

(6) For recent reviews, see: (a) Magid, R. M. Tetrahedron 1980, 36, 1901. (b) Marshall, J. A. Chem. Rev. 1989, 89, 1503. (c) Paquette, L. A.; Stirling,

 C. J. M. Tetrahedron 1992, 48, 7383. (d) Koert, U. Synthesis 1995, 115.
 (7) (a) Wang, T.; Chen, J.; Zhao, K. J. Org. Chem. 1995, 60, 2668. (b) Wang, T.; Chen, J.; Landry, D. W.; Zhao, K. Synlett 1995, 543. (c) Wang, T.; Hong, F.; Zhao, K. Tetrahedron Lett. 1995, 36, 6407.

Scheme 1



Our general strategy involves tandem reactions: addition of metallic or hydride reagents to carbonyl groups followed by an intramolecular S_N' O-cyclization to form tetrahydrofuran rings (Table 1). Reduction of 3a or 4a-b by DIBAL formed a primary alcohol which subsequently cyclized to give 2,4-disubstituted THF **5a** or **5b** (entries 1-3). It was anticipated that the desired steric interactions in the transition state could be tuned by the use of trans or cis olefinic geometry. E-Allyl bromide 3a was converted to 5a with a slightly *cis*-favored diastereoselectivity (entry 1).^{8,9} The selectivity was increased for Z-derivative 4a (entry 2) and was magnified by selecting a large alkyl group such as the cyclohexyl group (entry 3).

For 2,5-disubstituted THFs (entries 4-6), reaction of lithium reagents with 6-bromo-4-hexenal 3b or 4c gave alkoxide intermediates which cyclized in situ to produce a pair of isomers 5ce. Similarly, the olefin geometry of the starting materials appears to have an influence on the resulting stereochemistry of THFs. For example, the *E*-olefin **3b** reacts with 4-chlorophenyllithium to generate a 1:1 ratio of products (entry 4), whereas the Z-olefin 4c produces 2,5-disubstituted THFs in favor of the trans products (entries 5-6).^{8,9} The ratios of the trans/cis products increase dramatically by using bulky organometallic reagents (entry 6). A feature worth mentioning is that the dithiolanyl product **5e** can serve as an advantageous substrate for diastereoselective synthesis of other 2,5-disubstituted THFs.

On the basis of the encouraging results obtained above, we speculated that the stereochemical preferences observed in 2,4and 2,5-disubstituted THF systems could be efficaciously exploited to provide superior stereocontrol in the formation of 2,3,5trisubstituted THFs. Indeed, treatment of 6-bromo-2-phenyl-4hexenal 3a or 4a with metallic reagents such as allylmagnesium bromide and methyllithium gave trisubstituted tetrahydrofurans 5f-g (entries 7–9) with complete control of stereochemistry.

This strategy was successfully applied to construct tetrasubstituted THFs (entries 10-16). The results parallel those observed for trisubstituted THFs and the addition of methyl organometallic agents to ketones 3c or 4d gave a dimethyl alkoxide intermediate which cyclized with the formation of the 2,4-cis isomers as the major products (entries 10-11). The reaction of 3d or 4d-gwith other metallic agents rather than methyl derivatives generated two new stereocenters, but one isomer was predominantly produced (entries 12-16). Preferable formation of the 2,4-cis products 5a,b can be tentatively explained by considering possible chairlike intermediates **A** and **B** ($\mathbf{R'} = \mathbf{H}$) for the Z starting olefin (Scheme 2).^{41,5c} Only intermediates **A** and **B** were considered so that the bulky R groups occupy equatorial positions. The 1,3diaxial interaction of hydrogen and vinyl in **B** is larger than that of two hydrogens in A, thus engendering cis diastereoselectivity for the 2,4-disubstituted THFs. The impressive stereocontrol, observed for the formation of the trisubstituted THFs, is attributed to the rigid chairlike transition states of the alkoxyl anion A (R,

New York University.

^{*} Rutgers University.
^{*} Rutgers University.
(1) (a) Wierenga, M. In *The Total Synthesis of Natural Products, Volume*4; Apsimon, J., Ed.; John Wiley & Sons: New York, 1981; p 263. (b) Paterson,
I.; Mansuri, M. M. *Tetrahedron* 1985, 41, 3569. (c) Boeckman, R. H.; Goldstein, M. In *The Total Synthesis of Natural Products, Volume 7*; Apsimon, J., Ed.; John Wiley & Sons: New York, 1988; p 1.

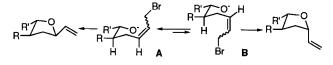
^{(8) (}a) Walkup, R. D.; Guan, L.; Kim, S. W.; Kim, Y. S. *Tetrahedron Lett.* **1992**, *33*, 3969. (b) Bailey, W. F.; Khanolkar, A. D.; Gavaskar, K. V. J. Am. Chem. Soc. **1992**, *114*, 8053. (c) Beebe, X.; Schore, N. E.; Kurth, M. J. J. Org. Chem. **1995**, *60*, 4196. (d) Deziel, R.; Malenfant, E. J. Org. Chem. 1995, 60, 4660. (e) Zhang, H.; Mootoo, D. R. J. Org. Chem. 1995, 60, 8134.

⁽⁹⁾ The relative relationship of substituents for compounds 5 was studied by using NOESY techniques on several samples such as 5a, 5k, and 5l. Both 2,4- and 2,5-disubstituted tetrahydrofurans exhibited regular patterns of chemical shifts of ¹H NMR spectra data. For example, the allylic protons of 2,4- and/or 2,5-disubstituted tetrahydrofuran are generally more upfield for the cis isomer than for the trans one.

ہ ب ^ل ر	R 3	^	_X F	R'M R'	O R'M 5	ہ لگ _{ہ -}	A X
entry	olefin	х	Y	R	R'M	product	yield ^a (ratio) ^b
1	3a	Br	н	Ph	HAI(i-Bu) ₂	5a	75% (3:2)
2	4a	Br	н	Ph	HAI(<i>i</i> -Bu) ₂	5a	52% (4:1)
3	4b	Br	н	Cyh	HAI(<i>i</i> -Bu) ₂	5b	74% (9:1)
4	3b	Br	н	н	p-Cl-PhLi	5c	72% (1:1)
5	4c	Br	н	н	o-MeQ-PhLi	5d	92% (9:1)
6	4c	Br	н	н `		5e	60% (20:1)
7	3a	Br	н	Ph	AllylMgBr	5f	71% (>20:1)
8	4a	Br	н	Ph	MeLi	5g	54% (>20:1)
9	4a	Br	н	Ph	AllyIMgBr	5f	60% (>20:1)
10	3c	Br	Me	Cyh	MeLi	5h	80% (12:1)
11	4d	Br	Ме	Ph	MeCeCl ₂	51	73% (10:1)
12	3d	Br	Me	Ph	AilyiMgBr	5j	66% (>20:1)
13	4d	Br	Me	Ph	n-BuCeCl ₂	5k	57% (>20:1)
14	4e	Br	<i>n</i> -Bu	Ph	MeCeCl ₂	51	66% (>20:1)
15	4f	CI	Ме	Ph	<i>n</i> -BuCeCl ₂	5k	85% (12:1)
16	4g	СІ	Mep	⊳MeO-Ph	n-BuCeCl ₂	5m	83% (15:1)

^{*a*} Isolated yield. ^{*b*} Determined by ¹H NMR on the crude reaction mixture.

Scheme 2

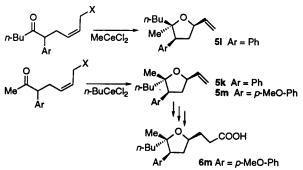


R' = alkyl groups), in which a maximum number of the substituents are equatorially situated, thereby locking the conformation to give a single isomer.

It is worthwhile to note that diastereoisomers **51** and **5k** have the reversed orientations of methyl and *n*-butyl groups, and are also prepared from sequential reactions of organometallic coupling and intramolecular S_N' cyclization (Scheme 3). The tandem reaction is triggered by the metallic reagent (R'M) attacking the carbonyl from the less-hindered side according to Cram's or Felkin-Anh's model.¹⁰ The resulting alkoxyl anion attacks the distant allyl bromide via S_N' pathway to produce the corresponding compounds with three chiral centers in the ring. The relative stereochemistry of compound **5m** was investigated by X-ray analysis of its *p*-methoxyphenyl derivative **6m**,¹¹ a single isomer

(10) Anh, N. T. Top. Curr. Chem. 1980, 88, 145.





of which was obtained from **5m** by successive ozonolysis, Wittig reaction, hydrogenation, and hydrolysis.

The method reported here is useful for the preparation of a variety of multi-substituted tetrahydrofurans in terms of its simplicity and its attainment of uniformly high yield. The resulting terminal vinyl group provides functionality for further elaboration to complex substrates. The insight gained from these studies will allow for an extension of this methodology to the stereospecific construction of more elaborate tetrahydropyran and pyrrolidine systems, thus paving the way to the synthesis of naturally occurring products. We have applied this method to the synthesis of the bistetrahydrofuran core of acetogenins, and these results will be reported shortly.

Acknowledgment. We thank Phil Baran for his assistance in the preparation of this manuscript. This research was supported by the NSF Faculty Early Career Development Program, the New York University Technology Transfer Fund, and the donors of the Petroleum Research Fund, administered by the American Chemical Society. P.L. acknowledges the New York University Dean's Dissertation Fellowship.

Supporting Information Available: Synthetic procedures and characterization data for all new products, NOESY spectra for compounds **5a**, **5k**, and **5l**, and tables listing crystallographic data for **6m** (45 pages, print/PDF). See any current masthead page for ordering information and Web access instructions.

JA981414J

(11) Crystal data for compound **6m** (C₁₉H₂₈O₄): orthorhombic space group $Pca2_1$ (No. 29), a = 9.109(3) Å, b = 17.163(3) Å, c = 22.733(5) Å, V = 3554.0(15) Å³, Z = 8, $D_{calcd} = 1.198$ g/cm³, μ (Mo Kα) = 0.82 cm⁻¹. The 2821 data were collected at -120 °C on an Enraf-Nonius CAD4 diffractometer equipped with graphite-monochromatized Mo Kα ($\lambda = 0.710$ 73 Å) radiation and using the $\omega:\theta$ scan mode to the limit of $2\theta = 46^{\circ}$. The structure was solved by direct methods (SHELXS-97, G. M. Sheldrick, University of Göttingen, 1997) and refined using a full-matrix least-squares procedure that minimized the function $\sum [w(F_o^2 - F_c^2)^2]$, where $w = 1/[\sigma^2(F_o^2) + 0.035P^2]$, and $P = [0.33333MAX(0, F_o^2) + 0.66667F_c^2]$ and used all 2529 nonzero F^2 values and 422 parameters (SHELXL-97, G. M. Sheldrick, University of Göttingen, 1997). The final cycle of refinement converged with $R(F) = \sum ||F_o| - |F_c||/\sum ||F_o| = 0.061$, wa($F^2) = \{\sum [w(F_o^2 - F_c^2)^2]/\sum [w(F_o^2)^2]^{1/5} = 0.094$, GOF = $\{\sum [w(F_o^2 - F_c^2)^2]/(N_{obs} - N_{par})\}^{0.5} = 1.006$ for the 1377 data with $I > 2\sigma(I)$. An extinction correction was made, such that F_c was multiplied by the overall scale factor and $[1 + 0.001xF_c^2\lambda^3/sin(2\theta)]^{-0.25}$, where x is the refined extinction coefficient. The large, indeterminate value for the absolute structure (Flack) parameter, -1(4), agrees with the presence of a racemate in the crystal structure. All non-H atoms were refined with anisotropic displacement parameters; all H atoms bonded to C atoms were fixed at their calculated positions; the carboxylic H atoms were restrained to positions one-half the distance to either carboxylic group involved in the "head-to-head" hydrogen bonding.